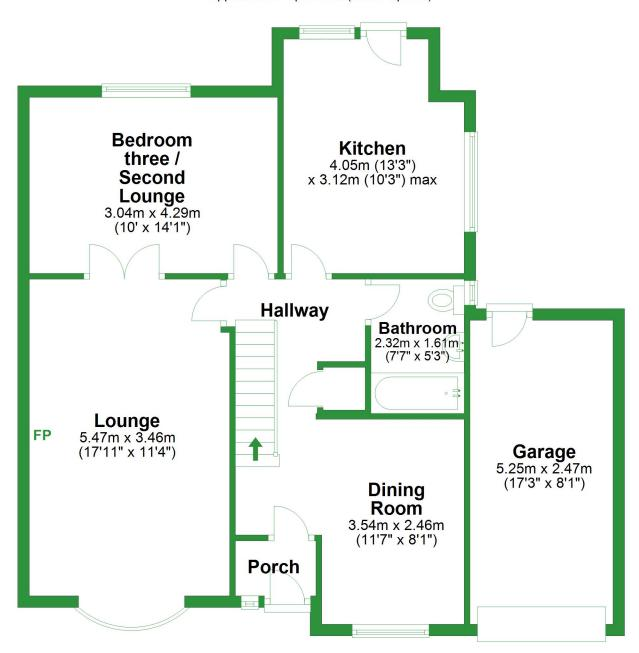
Ground Floor

Approx. 82.1 sq. metres (883.8 sq. feet)

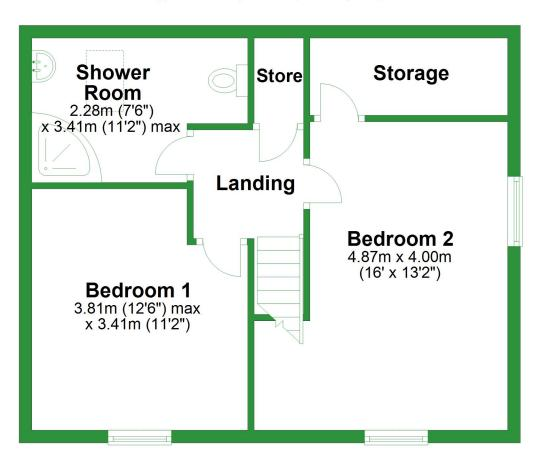


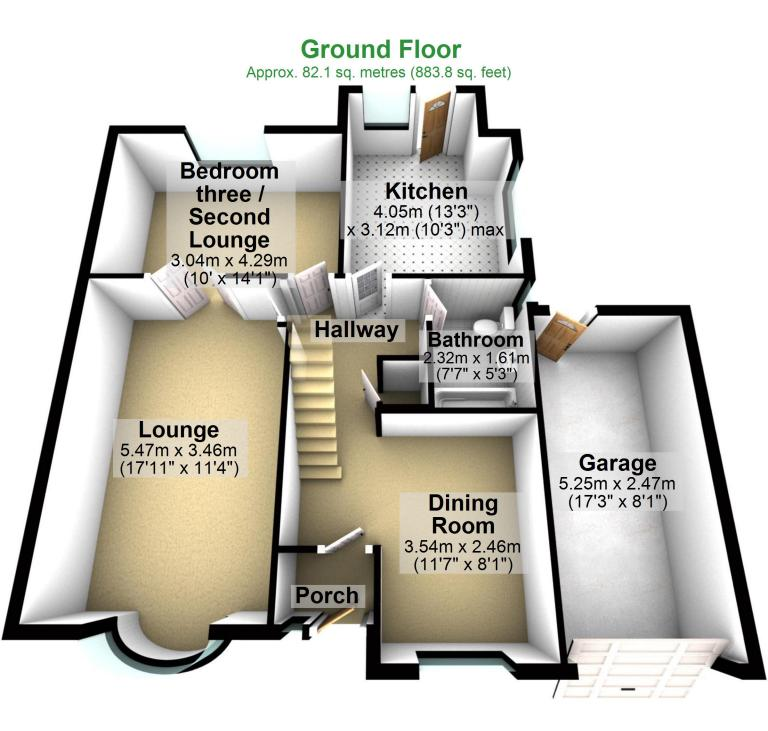
Total area: approx. 128.6 sq. metres (1384.2 sq. feet)

For illustritive purposes only. Not to scale. All sizes are approximate. Plan produced using PlanUp.

First Floor

Approx. 46.5 sq. metres (500.4 sq. feet)





Total area: approx. 128.6 sq. metres (1384.2 sq. feet)

For illustritive purposes only. Not to scale. All sizes are approximate. Plan produced using PlanUp.

First Floor

Approx. 46.5 sq. metres (500.4 sq. feet)

