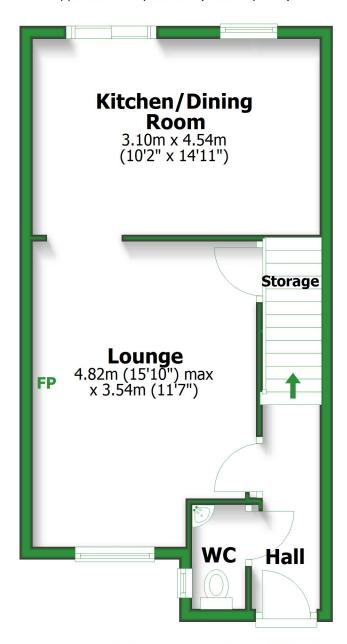
Ground Floor

Approx. 38.4 sq. metres (412.9 sq. feet)

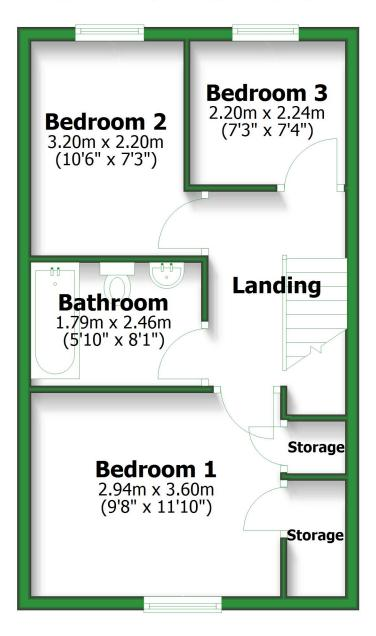


Total area: approx. 74.7 sq. metres (804.4 sq. feet)

For illustritive purposes only. Not to scale. All sizes are approximate. Plan produced using PlanUp.

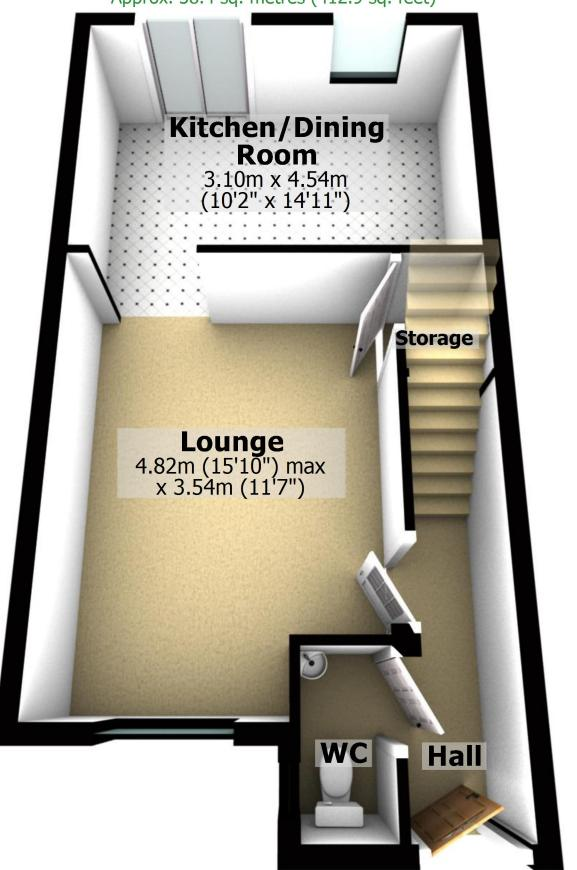
1 1136 1 1001

Approx. 36.4 sq. metres (391.6 sq. feet)



Ground Floor

Approx. 38.4 sq. metres (412.9 sq. feet)



Total area: approx. 74.7 sq. metres (804.4 sq. feet)

For illustritive purposes only. Not to scale. All sizes are approximate.

Plan produced using PlanUp.

First Floor

Approx. 36.4 sq. metres (391.6 sq. feet)

