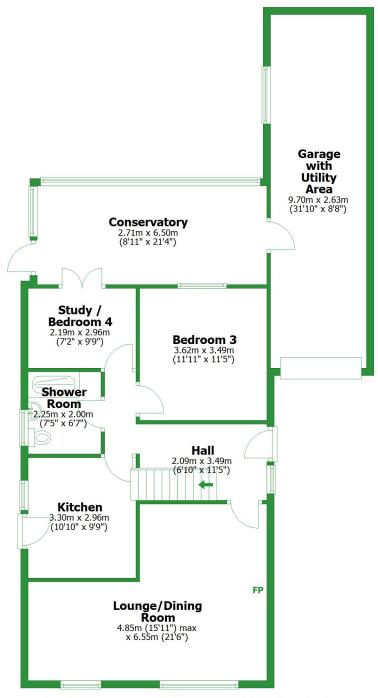
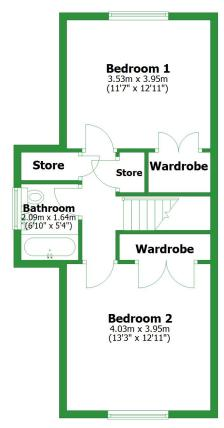
Ground Floor Approx. 114.2 sq. metres (1229.6 sq. feet)



Total area: approx. 160.2 sq. metres (1724.6 sq. feet)

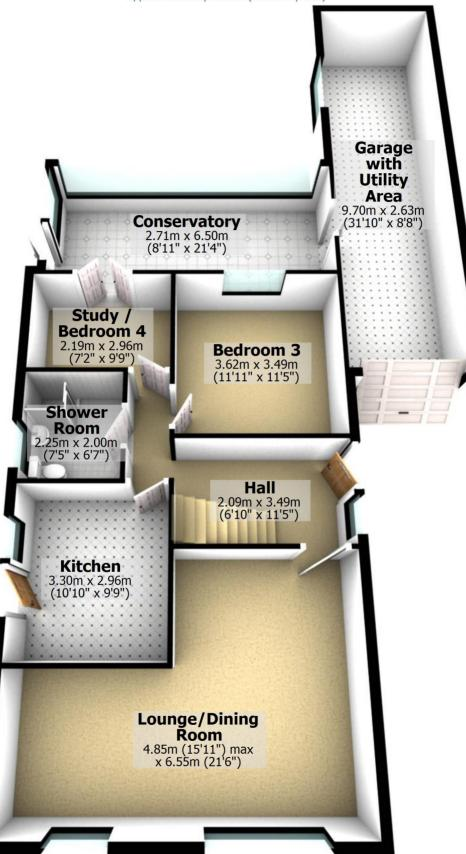
For illustritive purposes only. Not to scale. All sizes are approximate. Plan produced using PlanUp.

First Floor Approx. 46.0 sq. metres (494.9 sq. feet)



Ground Floor

Approx. 114.2 sq. metres (1229.6 sq. feet)



Total area: approx. 160.2 sq. metres (1724.6 sq. feet)

